

The Utility of in silico PBPK Absorption Modeling and Simulation as a Tool to Increase the Success of Developing Bio-Predictive Dissolution Methods: Success and Limitations (Case Studies from Regulatory Perspective)

> May 16, 2017 Ho-Pi Lin, Ph.D. Division of Biopharmaceutics FDA/CDER/OPQ/Office of New Drug Products



Disclaimer

This presentation reflects the views of the author and should not be construed to represent FDA's views or policies.

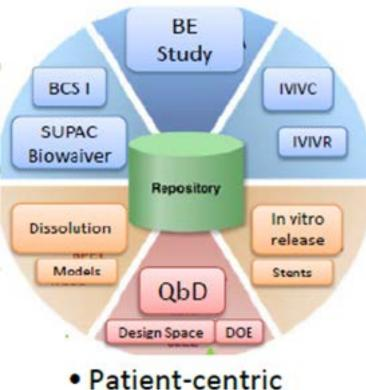
Outline



- A Retrospective Analysis of PBPK Modeling and Simulation in Biopharmaceutics Assessment
- Impact of PBPK Modeling and Simulation on linking product quality to clinical outcome
- Case Studies: The Use of in PBPK Absorption Modeling and Simulation as an Aid in Developing a Bio-predictive Dissolution Method
- Challenges and Opportunities
- Overall summary

Review Tasks at Division of Biopharmaceutics

Clinically Relevant Specifications



FDA

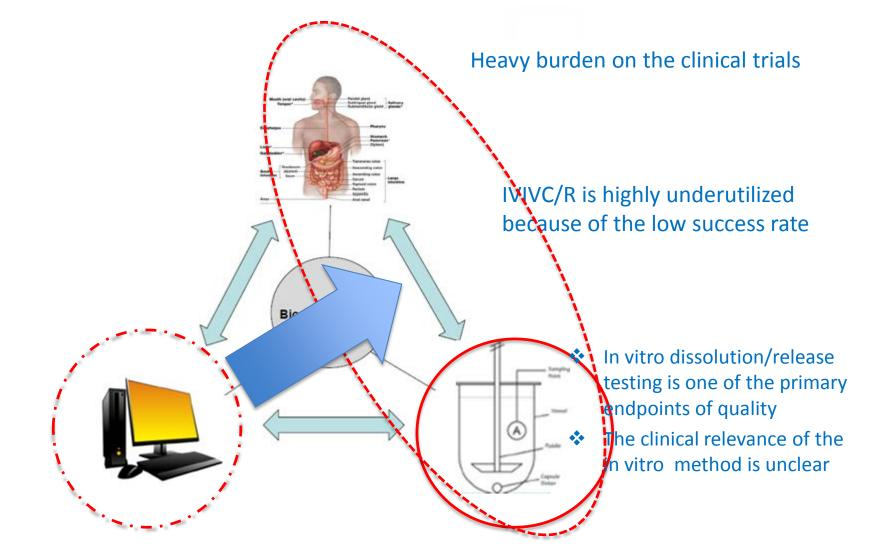
Submissions with mechanistic absorption modeling for Biopharmaceutics review

	Potential Applications	Current Status
Dissolution Method and Acceptance Criteria	Justify/support bio- predictive dissolution method	 Use the verified PBPK/absorption model combined with bioequivalence clinical study and dissolution profiles generated to show that the proposed dissolution method can reject non-BE (bioequivalence) batch
	Set clinically relevant dissolution acceptance criteria	 Allow dissolution acceptance criteria to go beyond target ±10% range Additional evidence (data) needed to validate model and confirm predictive performance
Set clinically relevant drug product specifications for CMAs and CPPs	CMAs (particle size, polymorphic form)	 Predict particle size distribution (PSD) limits which would result in similar in vivo performance to the target (clinical batch) Predict the effect of polymorphic form on in vivo performance of drug product
	CPPs (milling method, pressure force/hardness)	 Predict the effect of milling method on the bioequivalence of drug product (e.g. pre- and post-change of milling method) Used to justify specification range of compression force based on the predicted in vivo performance
Risk assessment	Evaluation of the risk	Quantitative assessment

modified from presentation: "Application of Mechanistic Oral Absorption Model in Biopharmaceutics Review." by John Duan. <u>http://www.fda.gov/Drugs/NewsEvents/ucm488178.htm</u>. Courtesy of Fang Wu, Heta Shah and John Duan.

Current Status of Biopharmaceutics Assessment Towards Clinical relevance







Questions of interest

Bio-relevant Dissolution = IVIVC/R ?

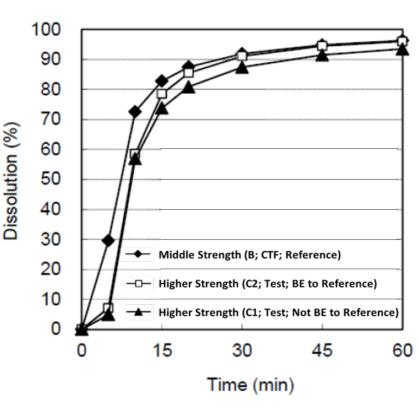
Can PBPK Absorption modeling make this correlation easier ?

Case Study 1



PBPK Absorption Modeling and Simulation for Drug Product B

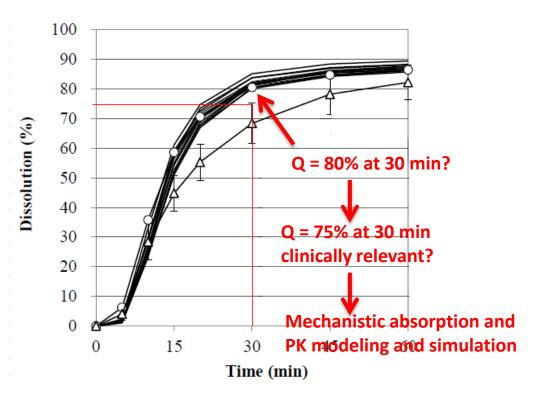
- Immediate release tablet
- BCS class 4 drug substance
 - (low solubility and low permeability)
- Three Strengths
 - A (lower), B (middle), and C (higher)
 - A and B studied in phase 3 clinical trials
 - A pivotal BE study comparing
 - Higher strength C (<u>C1 and C2</u>) to middle strength B
- Dissolution method: Atypical behavior and under-discriminating
 - For changes in drug substance and product attributes
 - Did not reject batch that was not BE to the phase
 3 clinical batch
- Development of a new dissolution method



Setting of Clinically Relevant Dissolution Acceptance Criteria



- Dissolution acceptance criteria based on new dissolution method:
 - Commercial and registration stability batches
 - BE and Non-BE batches
- Proposed dissolution acceptance criteria
 - Q = 75% at 30 min



O Higher strength C2 (BE Batch) Δ Higher strength C1 (Non-BE Batch) Other Profiles (Commercial batches of higher strength C2)

Mechanistic Modeling and Simulation Strategy for Drug Product B



MODEL BUILDING

o I.V. PK Data

350

0 8

• Oral PK Data of Strength B (CTF)

Observed mean

Simulated mean

18

Strength B

Use of Virtual

Dissolution Profiles

24

Time (hr)

30

36


42

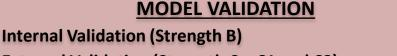
12

Physicochemical properties, absorption parameters, and PK parameters


0

Dissolution Profiles (Discriminating dissolution method)



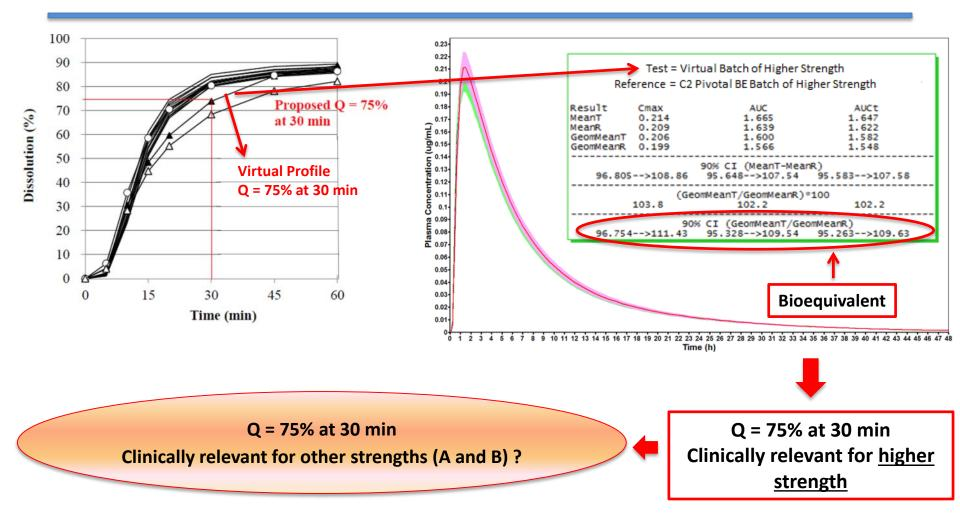


- External Validation (Strength C C1 and C2)
- Repeated Virtual BE Trials (C1 is not BE to B; C2 is BE to B)
- Accurate predictions for all of the above



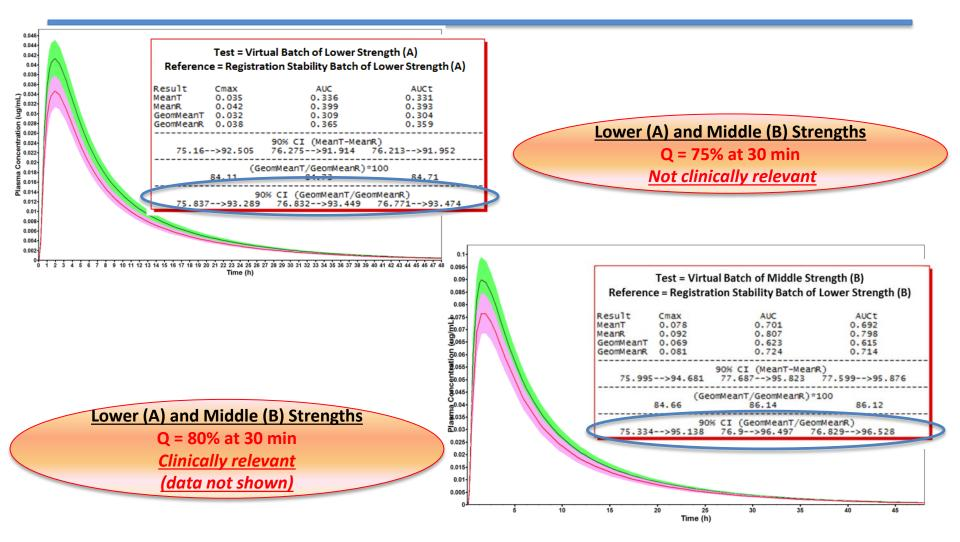
- Support bio-predictive nature of the new in vitro dissolution method
 - Set dissolution acceptance criteria

Dissolution Acceptance Criteria for Higher Strength (C)



FD/

Dissolution Acceptance Criteria for Lower (A) and Middle (B) Strengths





Case Example 1 - Summary

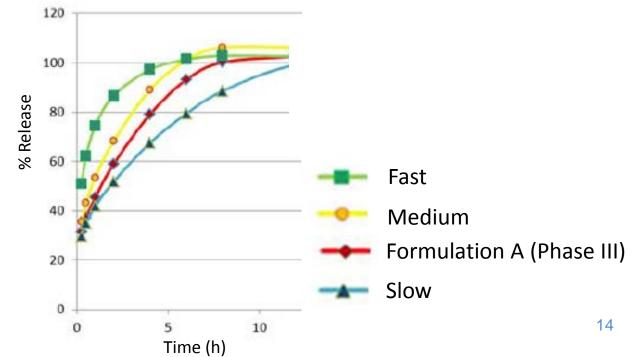
- Successful application of validated mechanistic model
 - Supported bio-predictive nature of the developed dissolution method
 - Establishing clinically relevant dissolution acceptance criteria
- Application of biopharmaceutics principles and integration of *in silico* tool, and *in vitro* and *in vivo* data for establishing clinically relevant dissolution acceptance criteria

Case Study 2



Support of Bio-relevant dissolution method by virtual BE studies

- (25%IR+ 75%ER) tablet
- BCS class I drug substance
 - (high solubility and high permeability)
- Single strength
- Discriminatory dissolution method

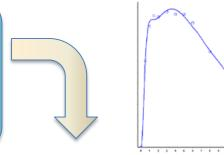


Mechanistic Modeling and Simulation Strategy



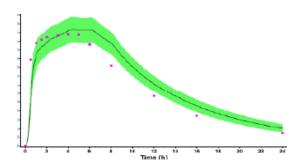
MODEL BUILDING

- o I.V. PK Data
- Oral PK Data (formulation A, 1X dose)
- Physicochemical properties, absorption parameters, and PK parameters
- o Dissolution Profiles



MODEL VALIDATION

- External Validation (formulation A, 2X dose)
 - A. Population simulation vs. observed mean PK
 - **B.** Population simulation is **BE** to observed **PK**



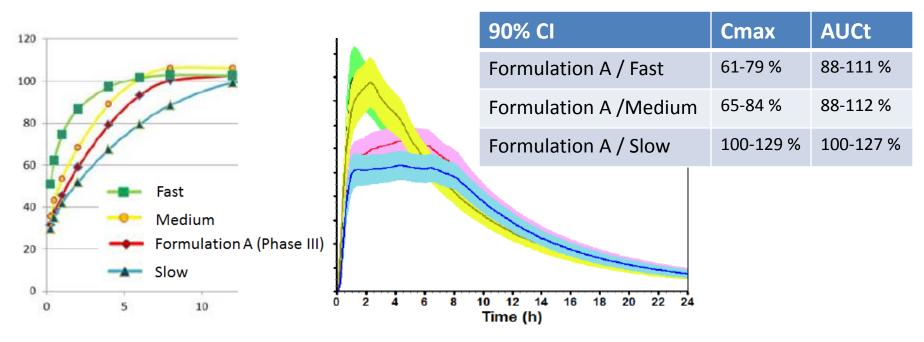
90% CI	Стах	AUCt
Simulated/ Observed	87-110 %	88-113 %

MODEL APPLICATION: Justify/Support Bio-relevant dissolution method



Virtual BE studies:

clinical batch (Formulation A) against 3 test formulations (fast, medium, slow)



Bio-relevant dissolution method was claimed, based on:

- 1. Correlation between in vitro drug release profiles and PK data
- 2. Correlation between dissolution profiles and virtue BE results
- 3. In vitro dissolution tests performed could be used to differentiate the in vivo drug performance using virtual BE studies)



"Bio-relevant" was not granted

The relationship was established based on model **predicted values** from three formulations with different release characteristics rather than on **observed values**.



Case Example 2 - Summary

• To justify bio-relevant dissolution through IVIVC or IVIVR:

The process typically consists on the evaluation of formulations with at least three different release formulations correlating in vitro release with in vivo PK



Challenges and Opportunities

CHALLENGES

- In vitro in vivo correlations (IVIVC) success rate is low
- In vivo link to quality is challenging (especially for poorly soluble drugs (BCS class II and IV drug products))

OPPORTUNITIES

- Leverage the use of bio-relevant media which closely mimic the fluids of the human stomach and intestine allowing for better simulated conditions of the gastrointestinal tract.
- Use of *in silico* absorption modeling to assess the impact of *in vitro* dissolution on *in vivo* performance

Summary



- The Office of New Drug Products and the Division of Biopharmaceutics is patient focused and uses unique tools to link product quality to in vivo (clinical) performance
- PBPK modeling is a promising approach for promoting clinically relevant risk assessment and specifications
- Bio-relevant dissolution method are essential elements for setting clinically relevant product design space and specifications
- Proper model building and validation is essential for bridging dissolution and PK characteristics and establishing confidence in bio relevancy of the dissolution method

Acknowledgments



(arranged alphabetically by last names)

Dr. Poonam Delvadia Dr. Min Li Dr. Sandra Suarez-Sharp Dr. Fang Wu Dr. John Duan Dr. Kimberly Raines Dr. Paul Seo

